

Submit Safe Assignment Directions for Students

Click on View/Complete link to submit the SafeAssignment.

View/Complete >> [View/Complete](#)
Icon



SafeAssignment

I understand that my instructor has selecte
SafeAssign will create an originality report 1
journals, as well as a database of other pap
institutional database for comparison of futu
paper stored in a Global Database of work :
once I grant the right for this paper to be ad
cannot be retrieved from the database. I ma
Global Database. I understand that submit
Follow the instructions that your instructor
>> [View/Complete](#)



The Upload SafeAssignment Form will appear:

- The Terms of Use are presented at the top.

By submitting this paper, you agree: (1) to the Terms of Use at [SafeAssign Terms of Use](#); (2) that your institution may use your paper in accordance with your institution's policies; and (3) that your use of SafeAssign will be without recourse against Blackboard Inc. and its affiliates.

- Students have the option of adding comments to the instructor by clicking the comments box.

1. Assignment Information

Name: SafeAssignment

Instructions: I understand that my instructor has selected to have this assign
Furthermore, I understand that SafeAssign will create an origina
against documents available on the Internet, in many print jour

2. Your Files

Comments: Students' comments to their instructor are added here.

- Click "Browse" to find the file you are going to attach to the SafeAssignment.
- Click "Open" to select.

NOTE: SafeAssign accepts files in .doc, .docx, .odt, .txt, .rtf, .pdf, and .html file formats only. Do not upload files in any other formats.

Choose file

Look in: BBPracticeCourse

My Recent Documents

My Documents

My Network Places

File name: PracticeChapters1.docx

Files of type: All Files (*.*)

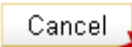



Open

Cancel

File To Attach

Browse...

NOTE: SafeAssign accepts files in .doc, .docx, .odt, .txt, .rtf, .pdf, and .html file formats only.

<p>If you checked the box under the Global Reference Database, your paper will be added to Global Reference Database and will be used to check for plagiarism on other submitted papers.</p>	<div data-bbox="586 134 1576 184"> 3. Global Reference Database </div> <p data-bbox="654 210 1576 268">Submitting to the SafeAssign Global Reference Database allows papers from other institutions. To learn more about the Global Reference Database click here.</p> <p data-bbox="662 294 1487 325"><input type="checkbox"/> I agree to submit my paper to the Global Reference Database</p>
<p>Click Submit Button after the file has been attached.</p>	<div data-bbox="586 495 876 562">   </div>
<p>You will receive a successfully submitted message.</p>	<div data-bbox="586 684 1408 730"> SafeAssignment successfully submitted for assignment "SafeAssignment" </div> <div data-bbox="615 772 673 831">  </div> <div data-bbox="690 768 909 808"> Assignments </div> <hr data-bbox="581 856 1408 861"/> <div data-bbox="621 877 703 961">  </div> <div data-bbox="727 882 932 913"> SafeAssignment </div> <p data-bbox="727 926 1408 1001">I understand that my instructor has selected to have this assignment SafeAssign will create an originality report for my instructor which will include all journals as well as a database of other papers submitted by VCCS.</p>